

RP4A & RPLF4A Series

Reduced Pressure Backflow Preventers

LEAD FREE



	Job Name:	
USC	Job Location:	
USC FCCCHR	Engineer:	
A	Contractor:	
	Tag:	
UPC	PO#:	
√ ®	Rep:	
	Wholesale Dist.:	

DESCRIPTION

The Apollo[®] Model RP4A/RPLF4A Series Reduced Pressure Backflow Preventers provide maximum protection against back-siphonage or backpressure from substances that are hazardous to the potable water supply. The top accessed modular check valve cartridges provide captured springs, replaceable seats and reversible silicone seat discs. This Made in America assembly features ball valves with stainless steel handles and trim as standard and carries the five-year Apollo[®] factory warranty.

FEATURES

- Maximum Protection Against Back-Pressure/Back-Siphonage
- Modular Check Valve Cartridges w/ Easily Replaced Parts
- Reversible/Removable Chloramine-Resistant Silicone Seat Discs
- Low Head Pressure Loss
- Top Mounted Test Cocks
- Threaded Testcock Protectors
- Internal Sensing Passage
- Modular Captured Spring Relief Valve
- Lead Free Option
- Standard with Full Port Ball Valves with Stainless Steel Handles
- Corrosion Resistant
- 5 Year Warranty

PERFORMANCE RATING

- Maximum Working Pressure: 175 psig
- Operating Temperature Range: 33°F 180°F

APPROVALS

- ASSE 1013-2011
- CSA B64.4
- NSF/ANSI 61 Water Quality (RPLF4A Only)
- NSF/ANSI 372 Lead Free (RPLF4A Only)
- Federal Public Law 111-380
- AWWA C511
- Approved by the Foundation for Cross-Connection Control and Hydraulic Research at the University of Southern California
- Horizontal Installation Approvals on 1/2" 2"

STANDARD MATERIALS LIST

BODY, CAPS	Bronze (C84400/LF C89836)			
BV SHUT-OFFS, TESTCOCKS	Bronze (C84400/LF C87800)			
SPRINGS	300 Series SS			
SEAT DISCS	Chloramine-Resistant Silicone			
DIAPHRAGM	Nitrile and Nylon			
CHECK MODULES	Glass-Filled PPO			
O-RINGS	Chloramine-Resistant EPDM			
BALL VALVE HANDLES	Stainless Steel			

Contact local water authorities for installation/service requirements.

PART NUMBER MATRIX

4A [X] 2 X Y-STRAINER		X	XX	X				
		SIZE	SHUT-OFF VALVES	OPTIONS (CAN BE COMBINED)				
4A - NON-LEAD FREE	0 - STANDARD	3 - 1/2"	A2 - W/BALL VALVES (STANDARD)	F - SAE THREADED TEST COCKS (STANDARD 1/2")				
4ALF - LEAD FREE	1 - WITH Y-STRAINER (SHIPPED LOOSE)	4 - 3/4"	A4 - W/UNION BALL VALVES (3/4" - 2")	L - LEVER HANDLE (3/4" & 1" ONLY)				
		5 - 1"		LL - LOCKING LEVER HANDLES				
EXAMPLE: 4A 215 A4LL = 1" Reduced Pressure6Backflow Preventer with strainer, union ball7valves and locking lever handles8				P - PUSH CONNECTION (FACTORY INSTALLED)				
		7 - 1-1/2"		PR - PRESS CONNECTION (FACTORY INSTALLED)				
		8 - 2"						

*LEAD FREE: The wetted surfaces of this product shall contain no more than 0.25% lead by weighted average. Complies with Federal Public Law 111-380. ANSI 3rd party approved and listed.

(704) 841-6000 apollovalves.com SS1381 © 10/18 Page 1 of 2

This specification is provided for reference only. Apollo reserves the right to change any portion of this specification without notice and without incurring obligation to make such changes to Apollo products previously or subsequently sold. Most current information available at apollovalves.com.





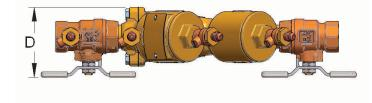
RP4A & RPLF4A Series

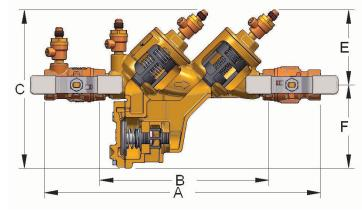
Reduced Pressure Backflow Preventers

LEAD FREE

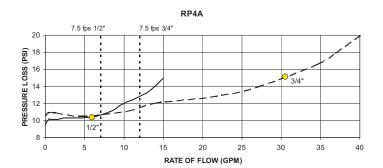
DIMENSIONS

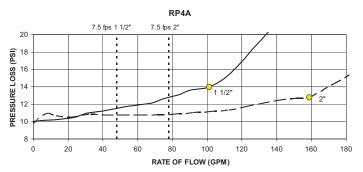
MODEL NO. PART NO. SIZE	RP4A12 4A 203 A2F 1/2"	RP4A12 4A 203 A2F 15 MM	RP4A34 4A 204 A2F 3/4"	RP4A34 4A 204 A2F 20 MM	RP4A1 4A 205 A2F 1"	RP4A1 4A 205 A2F 25MM	RP4A114 4A 206 A2F 1-1/4"	RP4A114 4A 206 A2F 32 MM	RP4A112 4A 207 A2F 1-1/2"	RP4A112 4A 207 A2F 40 MM	RP4A2 4A 208 A2F 2"	RP4A2 4A 208 A2F 50 MM
А*	10-7/8	276	12-5/8	321	14-5/8	371	17-1/2	445	18	457	20-1/8	511
В	7-3/8	187	8-1/2	216	9-1/2	241	11-3/4	298	11-5/8	295	12-3/4	324
С	7-1/8	181	7-3/8	187	8	203	9-7/8	251	9-7/8	251	11	279
D	2-7/8	73	3-1/8	79	3-1/4	83	5-1/8	130	5-1/8	130	5-7/8	149
E	3-1/4	83	3-1/2	89	4	100	4-1/2	114	4-1/2	114	5	127
F	3-7/8	98	3-7/8	98	4	100	5-3/8	137	5-3/8	137	6	150
WEIGHTS	LB.	KG.	LB.	KG.	LB.	KG.	LB.	KG.	LB.	KG.	LB.	KG.
Net Wt.	6.9	3.1	8.2	3.7	11.7	5.3	13.6	6.2	17.4	7.9	24.5	11.1

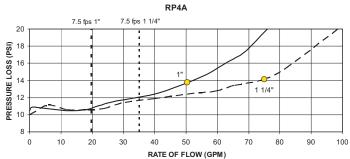




FLOW CURVES







Curves developed from independent approval agencies actual tests – consult factory for details.

 Indicates rated flow as determined by approval agencies, 7.5 ft/sec is the typical maximum plumbing system flow rate.

(704) 841-6000 apollovalves.com SS1381 © 10/18 Page 2 of 2

This specification is provided for reference only. Apollo reserves the right to change any portion of this specification without notice and without incurring obligation to make such changes to Apollo products previously or subsequently sold. Most current information available at apollovalves.com.

